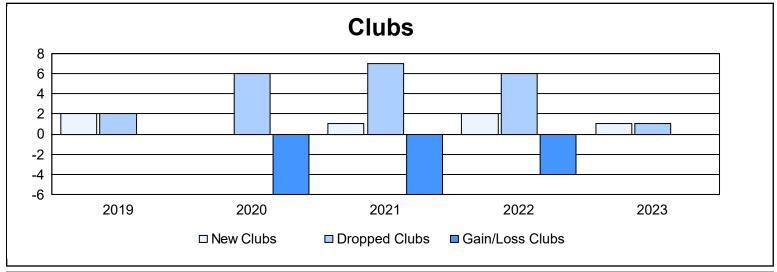
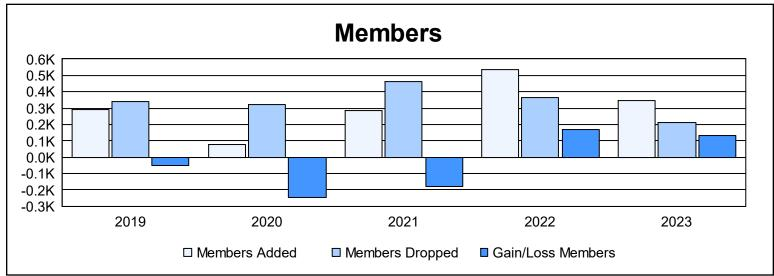
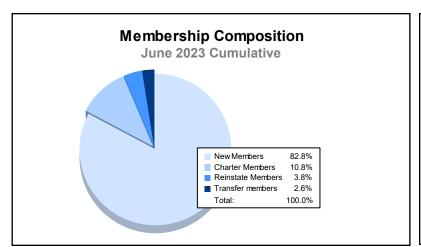
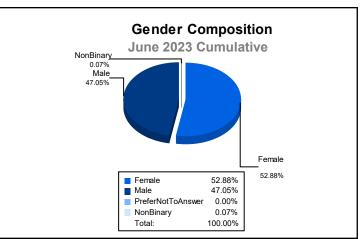
District 413 As of June 2023 Cumulative

Year	New Clubs	Dropped Clubs	Gain/ Loss Clubs	New Members	Charter Members	Reinstate Members	Transfer Members	Total Member Added	Total Members Dropped	Gain/ Loss Members
2018-2019	2	2	0	193	50	42	6	291	340	-49
2019-2020	0	6	-6	52	7	9	8	76	320	-244
2020-2021	1	7	-6	115	77	81	11	284	460	-176
2021-2022	2	6	-4	259	113	151	12	535	364	171
2022-2023	1	1	0	285	37	13	9	344	214	130
Average	1	4	-3	181	57	59	9	306	340	-34









MBR0065 Page 2 of 2 10/6/2023 2:53:59PM